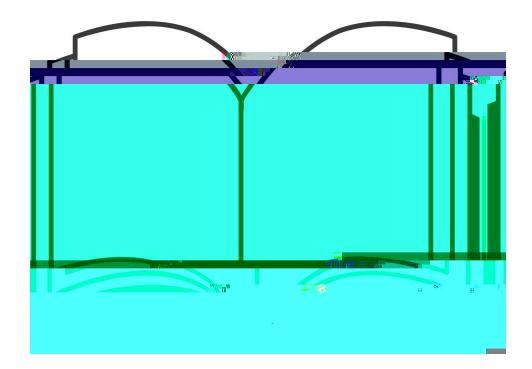


# UniversityThesisWriting Guide



Revised August 2021

General Format Requirements	5
Introduction	
1. Word-processing Programs	
2. Grammar and Standard Usage	6
3. Professional Stylebook Guidelines	
4. Paper Stock	
5. Type, Fonts, PC 51 0 Td() TEN Care and Care a	<b>30/16 63H2 OHB12:9&gt;B16</b> (+8.) 3 <b>]</b> -191

		UniversityThesisWriting Guide
xi.	Bibliography	
xii.	Appendix/Appendices	
Adv	vice for Students Hiring a Professional Typist/Word-Processor	16
Avo	id the Following Common Errors	16
The	sis Templates—Title Page and Signature Page	

is a formal presentation of an objective, critical investigation. It is to be written in a formal, scholarly manner in standard English. The quality of both the presentation and content of the finished thesis is a major consideration in its acceptance by the University.

The University Thesis demonstrates originality, clear purpose, appropriate organization, critical analysis, independent thinking, and accurate and complete documentation. Style, language, and punctuation must be consistent. Description, cataloging, co Tw #Grd(Th&w @Grd{})&TMC (CMW @Grd{})&TMC (CMW @Grd{})&Grd(C) The CMW (Grd{}) & CMW (Grd{})& CMW (Grd{})

IBM (PC) Windows MS Word WordPerfect MSWorks Macintosh MS Word WordPerfect AppleWorks FrameMakei

As a reference or general rules of Americanus age for such things assentences tructure, word form, pronounus age, grammatical consistency and punctuation, students should refer to a grammar handbook such as *The Bedford Handbook for Writers* by Diana Hacker, the *Keys for Writeby* Ann Raimes, or the *Prentice Hall Reference Guide to Grammar and Usage* by Muriel Harris. These guides are currently recommended by the writing skills staff of our English Department.

In general, students should follow the stylebook for their field.

<u>Note:</u> For your thesis, all specific guidelines (such as those pertaining to margins, font style, block quotes, bibs03 Tw 210.6Tc -07.1 (n)0.8 (g)**]** 0 TO Tc4TO Tcyg) Tc 0 Tw 5.229 0 .229 su,

Eachpage in the thesis (except the title page) should have a page number.

<u>RomanNumerals</u>Uselower caseRomannumerals for the preliminary pages beginning with "ii" for the page following the Title Page.

<u>ArabicNumbers</u>:UseArabicnumbersfor the balanceof the thesis, beginning with number "1" for the first page of text. From here on, the entire thesis shoum [t] (be a balance (i) A imbe(m hh) a () T i (D c A (h) a O w e (s) B A T T O d (svT d T w) a (y) s

Blockquotation format is normally used for quotations of four or more lines

University Theses of unusual size or shape, or those that include special information (for example, tape recordings musicalscores]engthymusicmanuscripts)musthaveformat approvalfrom the AcademicProgramsand Graduate Studiesoffice.Largemaps(pre-foldedby the student) or CD'scanbe inserted in sturdy pocketsbuilt by the bindery inside the back cover. One complete set of folded material must go to the bindery with the multiple copies so that they canbuild a pocketof the correctsize.

The rule for charts, figures, graphs, tables, etc. is that they must be consistent with each other in style and have th samegenerallook. All photocopies and digital images must be clean and sharp. Theyshoulduse the samefont and point size as the text of the thesis possible.

#### Exceptions

If it is not possible to use the same font and point size as the text of the thesis (i.e., there is not enough room, or the item has been generated on another computer which does not have the same fonts), it is allowable to use a different font or a smaller/larger point size, as long as all the charts, figures, graphs tables,etc. in the thesisusethe samevariationsconsistentlyForexample if a thesis has five maps with legends the type sizes of the legends hould matcheachother.

Charts, figures, rgphs, tables may also be placed horizontally on the page if they will not fit vertically. Thepage, however,

cT /Hc2 854.0 /Hc2 854.0 fT 1 , 40.774.4t e(JTBG)=CTCSP/(Tod)/(Cp/)27.7666039.07.7468815226151/12cot)/(Top)/(Cp/)27.7666039.07.7468815226151/12cot)/(Top)/(Cp/)27.7666039.07.7468815226151/12cot)/(Top)/(Cp/)27.7666039.07.7468815226151/12cot)/(Top)/(Cp/)27.7666039.07.7468815226151/12cot)/(Top)/(Cp/)27.7666039.07.7468815226151/12cot)/(Top)/(Cp/)27.7666039.07.7468815226151/12cot)/(Top)/(Cp/)27.7666039.07.7468815226151/12cot)/(Top)/(Cp/)27.7666039.07.7468815226151/12cot)/(Top)/(Cp/)27.7666039.07.7468815226151/12cot)/(Top)/(Cp/)27.7666039.07.746815226151/12cot)/(Top)/(Cp/)27.7666039.07.746815226151/12cot)/(Top)/(Cp/)27.7666039.07.746815226151/12cot)/(Top)/(Cp/)27.7666039.07.7668039.07.746815226151/12cot)/(Top)/(Cp/)27.7666039.07.766803

When the bound copies are returned by the bindery, you will tear away the main portion of the perforated stubbing sheet (leaving only the left edge in the spine to provide for the thickness of the plate/photograph) and will then mount the photo on the captioned sheet. It is suggested hat you use an adhesive prayto mount your photossuchas "Photo-Mount" manufactured by 3M and available at OfficeMax. Using tape to attach the photo or plate to the page is not acceptable

Youcansavewhateversizepagesyou want as PDF and include them in your thesis for upload to the Institutional Repository. Page size doesn't matter in regards to depositing in the repository, since all of it is the same file type (PDF).

You can save a single PDF with multiple page sizes, orientations, etc. However, if you are unsure of how to do tha you cansend the oversize dages as separate PDF shat the Library Repository can combine with the text of the thesis into the final PDF deposit.

If you cankeep to one standard size of oversize dage (i.e. legal, ledger, tabloid, etc.) it would make it easier for reading the final thesis. However, while preferred, it is not necessary.

If you want bound copies of your thesis, please follow the instructions on p. 10.

ONLYthe following types of printers are approved for theses (use "best quality" mode for your final draft).

Acceptable Printers	Unacceptable Printers
Laserprinters(preferred)	Lineprinters
Ink Jetprinters	Dot matrix printers (not letter quality)
Letter Qualitydot matrix	Anyprinter with visibleand/or unconnected dots forminga letter

Theses must contain the four sections that are listed below in bold-faced type. Additional sections slisted below and marked by asterisks (\*) are optional. Sections must be assembled in the following order:

- I. Title Page
- II. CopyrightPage\*
- III. Abstract\*
- IV. Signature Page
- V. Acknowledgments\*
- VI. Table of Contents
- VII. Listsof Figures, Graphs, Photos, Plates, Maps and Tables\*
- VIII. Preface\*
- IX. Page1. First page of thesis text
- X. Endnotes if not in text or at end of chapters\*
- XI.

If the CopyrightPages included, center (vertically and horizontally) your name and the year of the publication as follows:

## Copyright© Yearby YourName

### <u>or</u>

#### YourName© Year

If you do not have a font that includes the copyright symbol, e.g., " $\mathbb{C}$ ", you can type the "c" and draw a circle around it in permanent black ink.

The otn © fc"I.2 (r)2.1 (t)]we0 Tw 1.831 0 Td 2.30j -0.003 Tc 0.003 9w 0.169 9 Td [(C)-4.1 (o)9c.1 ( 0 as 2.9 (

Incorrectand/or inconsistentplacementof pagenumbersor footnotes.

All in-text citations must be included in the bibliography, and all bibliography references must be cited in the test.

Inconsistenpresentation of graphs, charts, illustrations, etc.

Blurredor messyphotocopiesof graphs, charts, illustrations, etc.

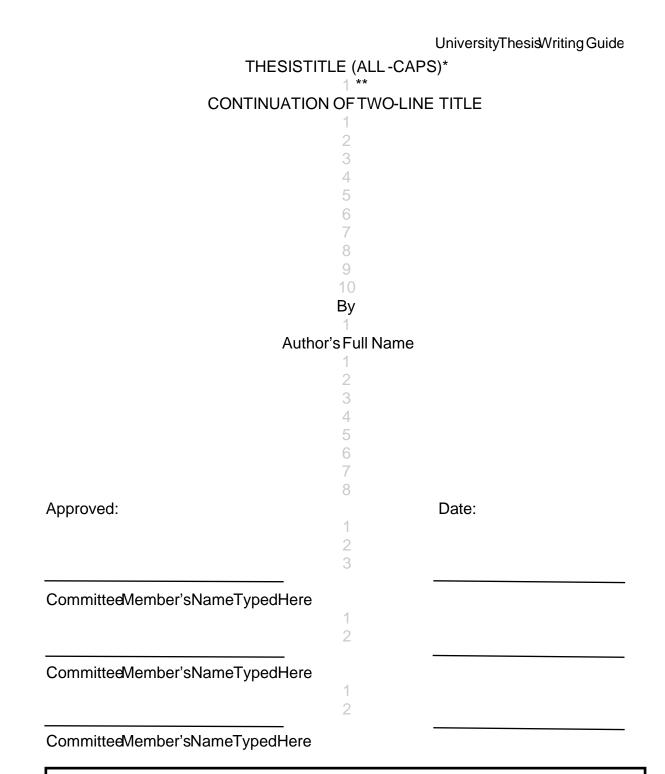
Low-resolution digital images not suitable for printing.

Onion-skinpaperor other textured or non-standardpaper.

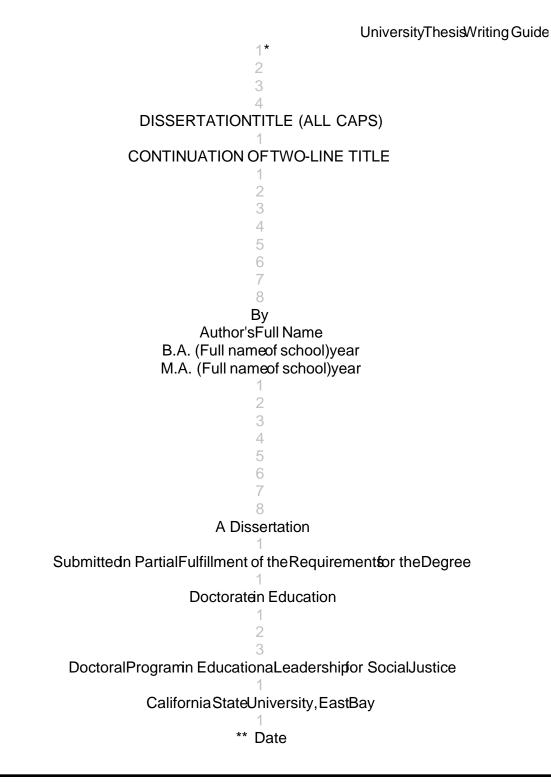
The following pages are full pagetemplates of the Master's Thesis Title Page and Signature Page and the Dissertation Title Page and Signature Page.

UniversityThesisWritingGuide THESISTITLE (ALL -Tj 0.0014Tc -0.004 Tw 7.30.4 (nd)]WTLE .

\*Titles must match on the Title Page and on the Signature **Page**mbers indicate vertical spacing only; do not type. The three underlines are each 1½" long: **Space**le text andcenterbetweermargins(1½ left, 1" right). This template was repared using Times New Roman and Microsoft Word. When lining up, template may not matchexactly.



\*Titles must match on the Title Page and on the Signature Page. \*\* Numbers indicate vertical spacing only; do not type about text and center between margins (1½" left, 1" right). "Signature" lines should be 2½" in length. "Date" lines should begin 5½" from left edge ("0") of page and should be 2" in length. If your department only requires two signatures, type only twonsets Tobisi template was prepared using Times Roman and Microsoft Word (Center proper Roman numeral page number in sartheeplac Romannumeralson otherpages). When lining up, templatemay not matchexactly.



\* Numbersindicatevertical spacingonly; do not type. The three underline saree ach 1½'long. Doubles pacetext and center between margins(1½ left, 1" right). This template was prepared using Times New Roman and Microsoft Word. When lining up, template may not match exactly. \*\* Use the end of semestemonth/yeary our degrees awarded or the date.